


Salinas Valley Memorial Healthcare 444/450 Romie Lane Salinas Valley, CA

March 29, 2013 Revised: April 23, 2013



SVMM-13.102



PROPOSED CONCEPTUAL LAYOUT AT MAIN ENTRY ELEVATION

**NO SCALE** 



# **SEATTLE • SAN DIEGO**

MAIN OFFICE 380 STEVENS AVENUE #307 SOLANA BEACH, CA 92075

> PHONE: 858.345.1542 FAX: 858.408.3203

### CLIENT INFORMATION:

**Mercy Medical Center** 2175 Rosaline Ave. Redding, CA 96049



APPROVALS:

IG ACCOUNT MANAGER IG PRODUCTION MANAGER\_

CLIENT APPROVAL

SALES REP: Rebecca Redmon DESIGNER:

REVISION DATES:

R.Germar







VOLTAGE:

120V 🗆 240V 🗆

THIS ORIGINAL UNPUBLISHED DESIGN IS THE SOLE PROPERTY OF IMAGE GROUP. IT CANNOT BE REPRODUCED, COPIED OR EXHIBITED IN WHOLE OR PART, WITHOUT FIRST OBTAINING WRITTEN CONSENT FROM IMAGE GROUP. COLORS REPRESENTED IN THIS DRAWING ARE FOR PRESENTATION PURPOSES ONLY THEY MAY NOT MATCH YOUR FINISHED PRODUCT PERFECTLY. COLOR CALL-OUTS ARE FOR REFERENCE PURPOSES ONLY.

PRIMARY ELECTRICAL TO SIGN
LOCATIONS IS TO BE PROVIDED BY
OTHERS. 20 AMP DEDICATED CIRCUIT (S)
WITH NO SHARED NEUTRALS AND A
GROUND RETURNING TO THE PANEL IS
REQUIRED FOR ALL INSTALLATIONS. THIS
SIGN IS INTENDED TO BE INSTALLED IN
ACCORDANCE WITH THE REQUIREMENTS
OF ARTICLE 600 OF THE NATIONAL
ELECTRICAL CODE AND/OR OTHER
APPLICABLE LOCAL CODES. THIS
INCLUDES PROPER GROUNDING AND
BONDING OF THE SIGN.


03-29-2013 DESIGN NO: Team\_Cling\_Breakdown

PROJECT LOCATION: **Main Building** 

SIGN TYPE:

**Main Entry** Conceptual Layout 1

Page 2 of 5



PROPOSED CONCEPTUAL LAYOUT AT MAIN ENTRY ELEVATION

**NO SCALE** 



# **SEATTLE • SAN DIEGO**

MAIN OFFICE 380 STEVENS AVENUE #307 SOLANA BEACH, CA 92075

> PHONE: 858.345.1542 FAX: 858.408.3203

CLIENT INFORMATION:

**Mercy Medical Center** 2175 Rosaline Ave. Redding, CA 96049



APPROVALS:


IG ACCOUNT MANAGER IG PRODUCTION MANAGER\_

CLIENT APPROVAL

SALES REP: Rebecca Redmon DESIGNER:

REVISION DATES:

R.Germar







VOLTAGE:

120V 🗆 240V 🗆

THIS ORIGINAL UNPUBLISHED DESIGN IS THE SOLE PROPERTY OF IMAGE GROUP. IT CANNOT BE REPRODUCED, COPIED OR EXHIBITED IN WHOLE OR PART, WITHOUT FIRST OBTAINING WRITTEN CONSENT FROM IMAGE GROUP. COLORS REPRESENTED IN THIS DRAWING ARE FOR PRESENTATION PURPOSES ONLY THEY MAY NOT MATCH YOUR FINISHED PRODUCT PERFECTLY. COLOR CALL-OUTS ARE FOR REFERENCE PURPOSES ONLY.

PRIMARY ELECTRICAL TO SIGN
LOCATIONS IS TO BE PROVIDED BY
OTHERS. 20 AMP DEDICATED CIRCUIT (S)
WITH NO SHARED NEUTRALS AND A
GROUND RETURNING TO THE PANEL IS
REQUIRED FOR ALL INSTALLATIONS. THIS
SIGN IS INTENDED TO BE INSTALLED IN
ACCORDANCE WITH THE REQUIREMENTS
OF ARTICLE 600 OF THE NATIONAL
ELECTRICAL CODE AND/OR OTHER
APPLICABLE LOCAL CODES. THIS
INCLUDES PROPER GROUNDING AND
BONDING OF THE SIGN.


03-29-2013 DESIGN NO: Team\_Cling\_Breakdown

PROJECT LOCATION: **Main Building** 

SIGN TYPE:

**Main Entry** Conceptual Layout 2

Page 3 of 5



PROPOSED CONCEPTUAL LAYOUT AT MAIN ENTRY ELEVATION

**NO SCALE** 



# **SEATTLE • SAN DIEGO**

MAIN OFFICE 380 STEVENS AVENUE #307 SOLANA BEACH, CA 92075

> PHONE: 858.345.1542 FAX: 858.408.3203

CLIENT INFORMATION:

**Mercy Medical Center** 2175 Rosaline Ave. Redding, CA 96049



APPROVALS:


IG ACCOUNT MANAGER IG PRODUCTION MANAGER \_

CLIENT APPROVAL

SALES REP: Rebecca Redmon DESIGNER:

REVISION DATES:

R.Germar







VOLTAGE:

120V 🗆 240V 🗆

THIS ORIGINAL UNPUBLISHED DESIGN IS THE SOLE PROPERTY OF IMAGE GROUP. IT CANNOT BE REPRODUCED, COPIED OR EXHIBITED IN WHOLE OR PART, WITHOUT FIRST OBTAINING WRITTEN CONSENT FROM IMAGE GROUP. COLORS REPRESENTED IN THIS DRAWING ARE FOR PRESENTATION PURPOSES ONLY THEY MAY NOT MATCH YOUR FINISHED PRODUCT PERFECTLY. COLOR CALL-OUTS ARE FOR REFERENCE PURPOSES ONLY.

PRIMARY ELECTRICAL TO SIGN
LOCATIONS IS TO BE PROVIDED BY
OTHERS. 20 AMP DEDICATED CIRCUIT (S)
WITH NO SHARED NEUTRALS AND A
GROUND RETURNING TO THE PANEL IS
REQUIRED FOR ALL INSTALLATIONS. THIS
SIGN IS INTENDED TO BE INSTALLED IN
ACCORDANCE WITH THE REQUIREMENTS
OF ARTICLE 600 OF THE NATIONAL
ELECTRICAL CODE AND/OR OTHER
APPLICABLE LOCAL CODES. THIS
INCLUDES PROPER GROUNDING AND
BONDING OF THE SIGN.

03-29-2013 DESIGN NO: Team\_Cling\_Breakdown PROJECT LOCATION:

**Main Building** 

SIGN TYPE:

**Main Entry** Conceptual Layout 3



PROPOSED CONCEPTUAL LAYOUT AT MAIN ENTRY ELEVATION

**NO SCALE** 



# **SEATTLE • SAN DIEGO**

MAIN OFFICE 380 STEVENS AVENUE #307 SOLANA BEACH, CA 92075

> PHONE: 858.345.1542 FAX: 858.408.3203

### CLIENT INFORMATION:

**Mercy Medical Center** 2175 Rosaline Ave. Redding, CA 96049



APPROVALS:

IG ACCOUNT MANAGER IG PRODUCTION MANAGER\_

CLIENT APPROVAL

SALES REP: Rebecca Redmon DESIGNER:

REVISION DATES:

R.Germar





VOLTAGE:

120V 🗆 240V 🗆

THIS ORIGINAL UNPUBLISHED DESIGN IS THE SOLE PROPERTY OF IMAGE GROUP. IT CANNOT BE REPRODUCED, COPIED OR EXHIBITED IN WHOLE OR PART, WITHOUT FIRST OBTAINING WRITTEN CONSENT FROM IMAGE GROUP. COLORS REPRESENTED IN THIS DRAWING ARE FOR PRESENTATION PURPOSES ONLY THEY MAY NOT MATCH YOUR FINISHED PRODUCT PERFECTLY. COLOR CALL-OUTS ARE FOR REFERENCE PURPOSES ONLY.

PRIMARY ELECTRICAL TO SIGN
LOCATIONS IS TO BE PROVIDED BY
OTHERS. 20 AMP DEDICATED CIRCUIT (S)
WITH NO SHARED NEUTRALS AND A
GROUND RETURNING TO THE PANEL IS
REQUIRED FOR ALL INSTALLATIONS. THIS
SIGN IS INTENDED TO BE INSTALLED IN
ACCORDANCE WITH THE REQUIREMENTS
OF ARTICLE 600 OF THE NATIONAL
ELECTRICAL CODE AND/OR OTHER
APPLICABLE LOCAL CODES. THIS
INCLUDES PROPER GROUNDING AND
BONDING OF THE SIGN.

03-29-2013 DESIGN NO: Team\_Cling\_Breakdown

PROJECT LOCATION: **Main Building** 

SIGN TYPE:

# **Main Entry** Conceptual Layout 4

Page **5** of **5**